

# Health Monitoring System Using IOT Sensor

Dinesh<sup>1</sup>, Meiyarasan<sup>2</sup>, Prabu<sup>3</sup>

<sup>1, 2,3</sup>Department of Biomedical Engineering, Karpagam academy of higher education, Coimbatore,

Tamilnadu. India.

dineshjack6114@gmail.com<sup>1</sup>

#### Abstract

The Artificial intelligence (IoT) is indeed a technology that is used in a wide range of applications, like health monitoring. It makes it possible for human wellbeing integrity – to be hosted in the system, hospital stays for standard routine exams to be shortened, and, most importantly, wellbeing to be tracked and illness treated either by doctor anywhere at time. Detectors developed an IOT-based medical monitoring system which tracked body temp, breathing oximetry, and environment humidity and temperature, all of which have been shown through an LCD in the document. The above sensed data are then wirelessly transmitted to a healthcare provider. These data are then delivered to an approved personal smart phone compatible with an IOT platform. The specialist then diagnoses the disease and the patient's health status depending on the principles received.

Keywords: Internet of Things, Temperature Sensor, Pulse rate, Cloud.

## **1. Introduction**

One of most important concerns for every person is the health. Some public health is damaged as just a consequence to the opulent lifestyle. As just results of this impact, people die as a direct result of delayed or inaccurate medicine. Most healthcare areas include pharmacy, medical, medicine, nutritional, respiratory, and occupational and physical therapy and many others are focused on the customer safety. Regardless of the fact that most of the job of the various disciplines overlaps, each one has its own primary focus, focus, and patient care techniques. In recent times, some people were unable to visit the hospitals leading to a shortage of economic resources. Also, most of the people think it is a time consuming. Furthermore, many people seem to believe this is a time-consuming process that leads to the variety of conditions. As just a consequence, health healthcare systems have progressed to the point where they can predict and treat a physician's health. Also it keeps a record of the health on the daily basis. Most experiments were already in conducted in order to detect early diagnosis. This aids clinicians to knowing the state of health.

Organizations are migrating forward into intelligent health monitoring as technology progresses, capable of communicating system devices to monitor, record, and document patient information including health information. [1-4].

## 2. Proposed Work

Providing for specific person. The sensor captures data from the patient's body, which will then be stored in the database. The collected data would be transmitted between both the doctor and the patient via the cloud. The specialist encrypts the medication with each temperature and humidity level set. The data changes in the website sheet can be easily produced by the medical clinic and shown by the clinicians.

## 2.1 Monitoring Patient Data

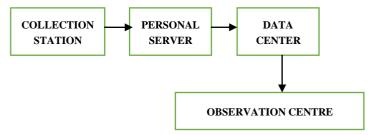
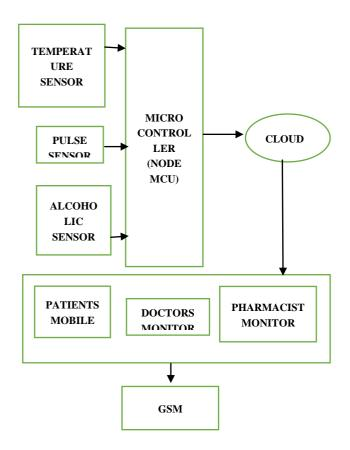


Fig.1. Proposed technique's flow chart

As per flow chart depicts that schematic diagram of the image is converted The behaviour for example how well the client's wellbeing is monitored closely as well as how the database are kept updated.



# Fig.2. Block diagram of Patients health monitoring system

The objective of our proposed model to integrate IOT and cloud technologies as shown in Fig. 2. It aids in providing data stream management both to the server farm as well as the analysis server, as well Along with having an alert system as well as the ability to recover data as needed. In the system, the Microcontroller device is being used to control the phone's operation. The overall health is calculated using just a temperature sensor, a future reference, and an intoxicated sensor. The Arduino IDE application is used to evaluate and display the information recorded. HTML is being used to create a webpage for storing and displaying data from an Internet of things database. The above scheme has been designed using an authenticated healthcare expert's request and genuine data collected by the particular device in an Internet - of - things module. [5-8].

#### Volume 03 Issue 04 April 2021

• A system for remote health care personal health monitoring which is flexible, resource, and adaptive.

An agglomeration and classified system for health information to enable better treatment plans.
A situation in which the Arduino application's capabilities have been used to support people with

#### the disease. 3. Methodology Hardware Requirements:

## 3.1 Node MCU


The Network Microprocessor Unit (MCU) is free and open source. The ESP8266 is a requirement specification which is a reduced Device on-a-Chip (SOC). Espresso Systems' ESP8266 contains all critical components of a computer system: CPU, RAM, wireless (Wi-Fi), as well as traditional system software and Development tools.



## Fig.3. Node MCU DEVKIT board

## **3.2 Temperature Sensor**

The Lm35 device has advantage standard techniques which voltage output is proportional to the absolute temperature in Centigrade. As a consequence, the LM35 has a benefit to longitudinal heating elements calibrated Even so, the consumer is just not required for subtract a large voltage amount in degrees F from its own performance to achieve flexible or cutting to provide typical levels of accuracy of  $1/4^{\circ}$  at ambient temperature or  $3/4^{\circ}$ C at the a maximum 55 to +150°Based on its current range t. minimal price is guaranteed Straightening and measurement at the ground water maintain cost reduction. [6-10].



#### **Fig.4.** Temperature sensor

Because with the LM35's low impedance distortion, linear output, performance, and precise intrinsic functionality, it could be used with independent transmission lines or deliver personalized. That can be used with a single power source or even with multiple positive and negative sources. And because it has a very poor self temperatures of just below 0.1°C in the still air, this only absorbs 60 itself from stocks.

## **3.3 Pulse Sensor**



#### Fig.5. Pulse sensor


Pulse Sensor is indeed a cardiovascular module for Arduino which is prepared to just use. Students, professionals, creators, and software and application developers that choose to easily incorporate live heart-rate data can use it. That Pulse module measures in a very simple manner, with 2 sides. On one hand, an LED is placed including an ambient light sensor, while on the other side, there provide some circuits. This device is in need of enhancement and noise

#### Volume 03 Issue 04 April 2021

reduction. The LED on the sensor's front hand is mounted over even a vein in a body. This can be your index finger or an ear tip, but it should be placed directly on top of an artery.

## 3.4 Alcoholic Sensor

MQ3 semiconductor is being used in the development of a Micro Controller. It has a good specificity to liquor and a fast response time, making it perfect for use in Breath tests. This device generates a torque that is inversely proportional to the number of liquor throughout the atmosphere.



#### Fig.6. Alcohol sensor

Because as goal alcoholic content is available, the detector electrical conductivity together with the gas sensor. The conductivity of the fluid increases as that of the intensity of the goal gas increases. This sensor detects the alcohol content throughout the breath and produces an analogue signal based on the concentrations of petrol. There is indeed a radiator inside the connection. Vout and Ground pin from of the electrical power offer energy to the heater.[11-15]. **Software Used** 

## 3.5 Arduino IDE

The Arduino embedded development environment (IDE) includes a code, a notification area, an appropriate message, a toolbar of controls for common functions, and a range of widgets. It interacts with each other and updates applications towards the Arduino hardware. Every scripting language could be used to construct numerical computer programs for both the target processor, as well as the programme could be composed in either computer language.

## Blink | Arduino 1.8.5 Blink § This example code is in the public domain. http://www.arduino.cc/en/Tutorial/Blink // the setup function runs once when you press reset or power the board void setup() { // initialize digital pin LED\_BUILTIN as an output. pinMode(LED\_BUILTIN, OUTPUT); 3 // the loop function runs over and over again forever void loop() {\$ digitalWrite(LED\_BUILTIN, HIGH); // turn the LED on (HIGH is the voltage level) // wait for a second delay(1000); digitalWrite(LED\_BUILTIN, LOW); // turn the LED off by making the voltage LOW delay(1000); // wait for a second 3

## Fig.7. Arduino IDE with codes

#### 3.6 Algorithm

1. Launch the Arduino IDE.

2. Navigate to File -> Preferences -> Additional Boards Manager.

http://arduino.esp8266.com/stable/package esp8266com index.json -> click on Start

4. Close that IDE and restart it.

5. Navigate to Software -> Board (where you'd pick the Microcontroller version) -> Boards Administrator, locate the ESP8266, and click Install.

6. They were using the ESP8266 module as either an Arduino.

#### **3.7 HTML**

but

HTML (Hyperlinks Frame Language) was its international standard for creating web sites and web applications. It constitutes a triumvirate of foundation technologies again for Web, alongside Cascading Style (CSS) and JavaScript. Internet submitted by users Html files from either a web application or storage device and transforms it to interactive web sites. HTML semantic information describes the structure of a website page and typically contained clues for appearance of a document.

## 3.8 Embedded C

Embedded C is by far the most widely used programming language in the software industry for developing electronic devices. Every process inside an electronic system is related to embed systems. Embedded Programming language is essential for the computer to perform specific functions. We utilize many electronic devices in the everyday lives, including a mobile phone, a dish washer, a camera phone, and so forth. Every one of these tools work on microprocessors which are programmed in integrated C.


#### **3.9 Power Supply**

A power supply is indeed a device that provides the load or set of load of electrical or some other sources of energy. That term is most widely used to describe electromagnetic energy sources, but it is often used to describe electric sources of energy. Occasionally those around. The converter stands up or moves voltage down upon on input signal and separates the power cable. The

Inverter section converts the constantly engaged digital signals to such an alternating current signal. Even so, as we will see further in the segment, vibrating dc is unacceptable.[14-17].

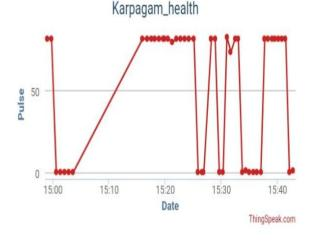
#### 4. Results

The NODE MCU is connected to heat, heartbeat, and liquor sensors. Those sensors were calibrated, as well as the sensor data are obtained and modified inside the database using Microcontroller.



**Fig.8.** Patient Monitoring Device

The data is shared with such a closed group via database, and that in the event of an emergency, a warning note has been sent to the specialist via GSM. That specialist transfers the medication order to a particular person via the database.



## Fig.9. Pulse Rate





## Fig.11. Temperature Measure

## Conclusions

The Internet of Things has been accepted as being one of the workable alternatives for monitoring any distributed benefit, particularly in the field of healthcare applications. Client's health parameter information is hosted in the server, clinic visits to regular examinations were reduced, so wellness could be monitored or infection diagnosed from every position by every specialist. An Internet - of - things health monitoring system was developed in the research. Relative humidity, pulse rate, or ambient temperature and humidity are now all monitored through measurements and displayed on to a Led display. Such material properties then are transferred to a patient database through wireless technology. This information are then delivered to another authenticated personalized smart phone compatible with just a Cloud network.

## **Future Work**

Our future work is to make implementation of real time-based health care that will helps the patient to care themself with the help of doctor. We hope it will make more efficient and helps further

development of online based consulting, diagnosis, treatment process etc.

#### References

- [1].Ebrahim Al Alkeem1, Dina Shehada1, Chan Yeob Yeun1,M. Jamal Zemerly ,Jiankun Hu "New secure healthcare system using cloud of things", Springer Science+Business Media New York 2017
- [2]. Yena Kim, SeungSeob Lee and SuKyoung Lee
   "Coexistence of ZigBee-based WBAN and
   WiFi for Health Telemonitoring Systems",
   DOI 10.1109/JBHI.2014.2387867, IEEE
   Journal of Biomedical and Health Informatics
- [3].Mirza Mansoor Baig & Hamid Gholamhosseini "Smart Health Monitoring Systems: An Overview of Design and Modeling", Springer Science+Business Media New York 2013.
- [4].S. M. Riazul islam, Daehan kwak, MD. Humaun kabir, Mahmud hossain, and Kyungsup kwak," The Internet of Things for Health Care:A Comprehensive Survey", DOI 10.1109/TDSC.2015.2406699, IEEE Transactions
- [5]. Afef Mdhaffar, Tarak Chaari, Kaouthar Larbi, Mohamed Jmaiel and Bernd Freisleben "IoTbased Health Monitoring via LoRaWAN", IEEE EUROCON 2017.
- [6].Mohammad M. Masud, Mohamed Adel Serhani, and Alramzana Nujum Navaz
   "Resource-Aware MobileBased Health Monitoring", 2168-2194 (c) 2015 IEEE
- [7]. Ayush Bansal, Sunil Kumar, Anurag Bajpai, Vijay N. Tiwari, Mithun Nayak, Shankar Venkatesan, Rangavittal Narayanan, "Remote health monitoring system for detecting cardiac disorders", IET Syst. Biol., 2015, Vol. 9, Iss. 6, pp. 309–314.
- [8].Hamid Al-Hamadi and Ing-Ray Chen, "Trust-Based Decision Making for Health IoT Systems" DOI 10.1109/JIOT.2017.2736446, IEEE Internet of Things Journal.

#### Volume 03 Issue 04 April 2021

- [9].Muthuraman Thangaraj Pichaiah Punitha Ponmalar Subramanian Anuradha, "Internet of Things (IOT) Enabled Smart Autonomous Hospital Management System – A Real World Health Care Use Case with the Technology Drivers", 2015 IEEE International Conference on Computational Intelligence and Computing Research.
- [10].Maradugu Anil Kumar, Y.Ravi Sekhar, "Android Based Health Care Monitoring System" IEEE Sponsored 2nd International Conference on Innovations in Information Embedded and Communication Systems ICIIECS'1.
- [11].S.H. Almotiri, M. A. Khan, and M. A. Alghamdi. Mobile health (m- health) system in the context of iot. In 2016 IEEE 4th International Conference on Future Internet of Things and Cloud Workshops (FiCloudW), pages 39–42, Aug 2016.
- [12].Gulraiz J. Joyia, Rao M. Liaqat, Aftab Farooq, and Saad Rehman, Internet of Medical Things (IOMT): Applications, Benefits and Future Challenges in Healthcare Domain, Journal of Communications Vol. 12, No. 4, April 2017.
- [13].Shubham Banka, Isha Madan and S.S. Saranya, Smart Healthcare Monitoring using IoT. International Journal of Applied Engineering Research ISSN 0973-4562 Volume 13, Number 15, pp. 11984-11989, 2018.
- [14].K. Perumal, M. Manohar, A Survey on Internet of Things: Case Studies, Applications, and Future Directions, In Internet of Things: Novel Advances and Envisioned Applications, Springer International Publishing, (2017) 281-297.
- [15].P. Rizwan, K. Suresh. Design and development of low investment smart hospital using Internet of things through innovative approaches, Biomedical Research. 28(11) (2017).

- [16].K.R. Darshan and K.R. Anandakumar, "A comprehensive review on usage of internet of things (IoT) in healthcare system," in Proc. International Conference on Emerging Research in Electronics, Computer Science and Technology, 2015.
- [17].Keerthivasan S et al. "Design of low intricate 10-bit current steering digital to analog converter circuitry using full swing GDI". Pakistan Journal of Biotechnology. Vol. 14, No. Special Issue II, pp. 204-208, 2017.